#### CS314 2011 28

## **Basic Internet Applications**

- An application is anything useful that runs over a transport protocol, or even over raw IP
- We've already seen some: DNS and DHCP for example. Routing protocols also run over UDP or TCP
- Other basic apps include
  - Telnet and SSH
  - FTP
  - SMTP
  - SNMP

# Types of Application

- The Internet is intrinsically a peer-to-peer network
  - peer = "one that is of equal standing with another"
  - anybody can send packets to anybody
- Applications are often classified as client/server or peer-topeer (p2p)
  - client/server: a client program starts by asking the server to respond; client and server have different roles
  - p2p: each system starts by discovering the others. Systems may act as clients and servers for each other
  - Even a p2p application probably needs some designated servers (e.g. Skype login server)
  - Some applications are hard to classify (think about this when we discuss SMTP)

#### **Telnet**

- Insecure line-mode interaction over the network (remote login)
  - sends what you type, over TCP
  - returns what the other end responds with
  - more or less transparent transmission of ASCII characters
  - login password travels in the clear, hence highly discouraged unless you want your password made public
  - Telnet server listens on TCP port 23<sub>10</sub>

# Secure Shell (a.k.a. SSH)

- Secure line-mode interaction
  - Can also be used for secure file transfer
  - SSH server listens on TCP port 22<sub>10</sub>
  - Remote user is authenticated using public key cryptography
  - Server and client software establish an encrypted channel
  - Interaction (or file transfer) uses that channel

#### **SSH** Architecture

- Three main components:
  - SSH Transport Layer Protocol
    - Runs over TCP
    - Provides server authentication, data confidentiality (encryption), and data integrity
  - User Authentication
    - Runs over SSH Transport Layer
    - Authenticates the client-side user to the server
  - Connection Protocol
    - Runs over an encrypted, authenticated SSH transport connection
    - Multiplexes the connection into several logical channels

# **Notional Message Structure**

IP header TCP header SSH transport header client auth. header (implied - no bits) SSH channel header Payload data Pad MAC

- Blue unprotected
- Yellow authenticated and encrypted
- Magenta message authentication code
- Notional view, because
  - SSH messages may be streamed across multiple TCP segments
  - Payloads for several channels may come in sequence
  - SSH headers are rather simple (and there is no auth. header)

## SSH Messages

 All start with a code byte, e.g. a channel header + data is simply:

```
byte SSH_MSG_CHANNEL_DATA uint32 recipient channel string data
```

where string is a uint32 containing the number of data bytes, followed by the data

(SSH\_MSG\_CHANNEL\_DATA has value 94<sub>10</sub>. Many SSH message types are defined, each with a name and a corresponding numeric value)

## **Transport Establishment**

- Two or three round trips, exchanging SSH messages of various types
- Version number exchange
  - version needs to be 2.0 today
- Key exchange
  - negotiate use of strongest mutually acceptable encryption algorithm
  - negotiate choice of Message Authentication Code (MAC) algorithm
  - server authenticates itself via shared secret or certificate
- Compression negotiation
  - built into key exchange dialogue
  - optional

#### **User Authentication**

- Transport negotiation creates a safe connection
  - Server is authenticated but client is unknown
  - Next step is to authenticate the client (user)
- Client sends SSH messages like

```
byte SSH_MSG_USERAUTH_REQUEST string user name in ISO-10646 UTF-8 encoding string service name in US-ASCII method name in US-ASCII method specific fields
```

 After iteration to find a method that the server accepts, server will finally reply

```
byte SSH_MSG_USERAUTH_SUCCESS
```

- The user is now authenticated on the safe connection
  - Hence, no authentication headers needed in following messages

# SSH Cryptography and Authentication

- SSH can support many encryption algorithms
  - Must include 3DES-CBC
  - Should support AES128-CBC
- SSH can support many message integrity (MAC) algorithms
  - Must include HMAC-SHA1
- Client authentication methods include
  - Public key (client uses private key to sign authentication request)
  - Password (client sends text password, within SSH encryption)

### **SSH Channel Establishment**

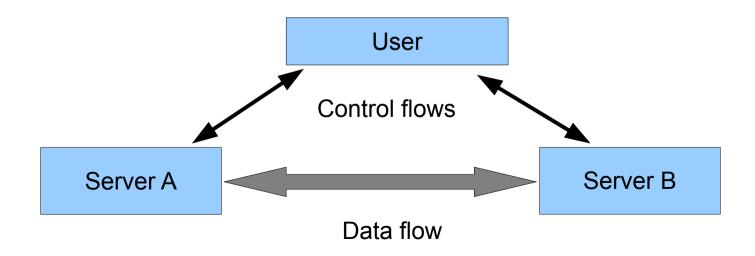
- Transport negotiation followed by user authentication creates a fully trustworthy connection
  - Final step before sending data is to open individual channels over that connection
  - The most common case is a remote login (shell) channel
  - Other options include X11, TCP/IP port forwarding, and secure FTP
- Opening a channel needs an SSH message such as

```
byte SSH_MSG_CHANNEL_OPEN string "session" uint32 sender channel uint32 initial window size uint32 maximum packet size
```

 SSH channels run a simple window mechanism to avoid buffer overflows (but rely on TCP for flow control & retransmission)

#### FTP: File Transfer Protocol

- Same generation as Telnet, i.e. insecure (passwords in the clear, no crypto, etc.)
- FTP client (user) and server exchange control messages and data over separate TCP connections
  - Commands and replies are sent in ASCII text using Telnet format
  - FTP server listens on TCP ports 21 (control) and 20 (data)
- FTP user can request file transfer between two other systems



### Important FTP commands

- USER username for login
- PASS password for login (unprotected)
- CWD cd
- QUIT
- PORT change host address and port number for incoming data from its default value
- PASV ("passive") tell server to wait for data connection (instead of initiating it)
  - PORT and PASV can combine to start "triangle" transfer
- TYPE Binary, ASCII, etc. (ASCII is 7-bit characters!)
- RETR pathname ("retrieve") open and send a file
- STORE pathname receive and store a file

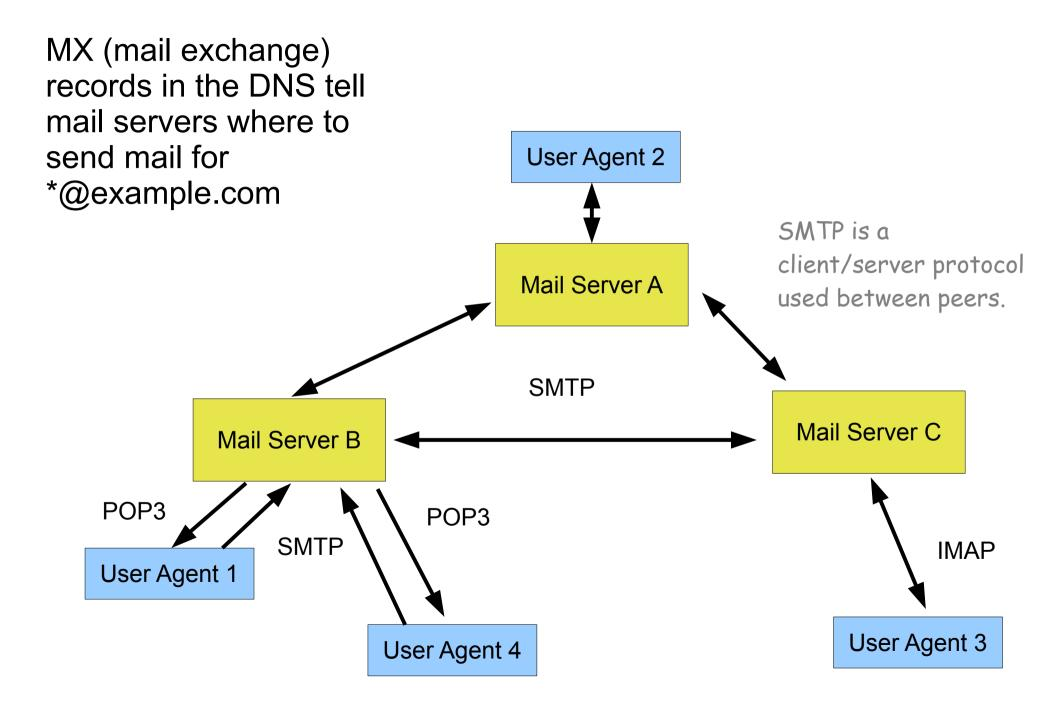
### Secure File Transfer

- Standard FTP is unprotected
- SCP is an old solution (remote copy over SSH)
- SFTP is sometimes
  - Simple File Transfer Protocol (obsolete, insecure)
  - SSH File Transfer Protocol (available with SSH, but not formally standardised, and <u>not</u> FTP over SSH)
  - Secure FTP. An Internet Draft last updated in 2006;
     has lots more features than FTP
- There is of course a way of securing FTP with TLS (RFC 4217)

## SMTP: Simple Mail Transfer Protocol

- Simple? Not really
  - 76 pages in the RFC, plus another 51 pages for mail message format
- Another TCP application (port 25)
- Used for one mail server to forward mails to another, and for user agents to submit mail to their own server
  - Not used for mail delivery to user agents
- SMTP transports a mail object
  - A mail object contains an envelope and content
  - The content is what you can see with 'view message source' in most mail agents
  - The envelope is formed by a series of SMTP commands expressed in 7-bit ASCII

#### Mail overview



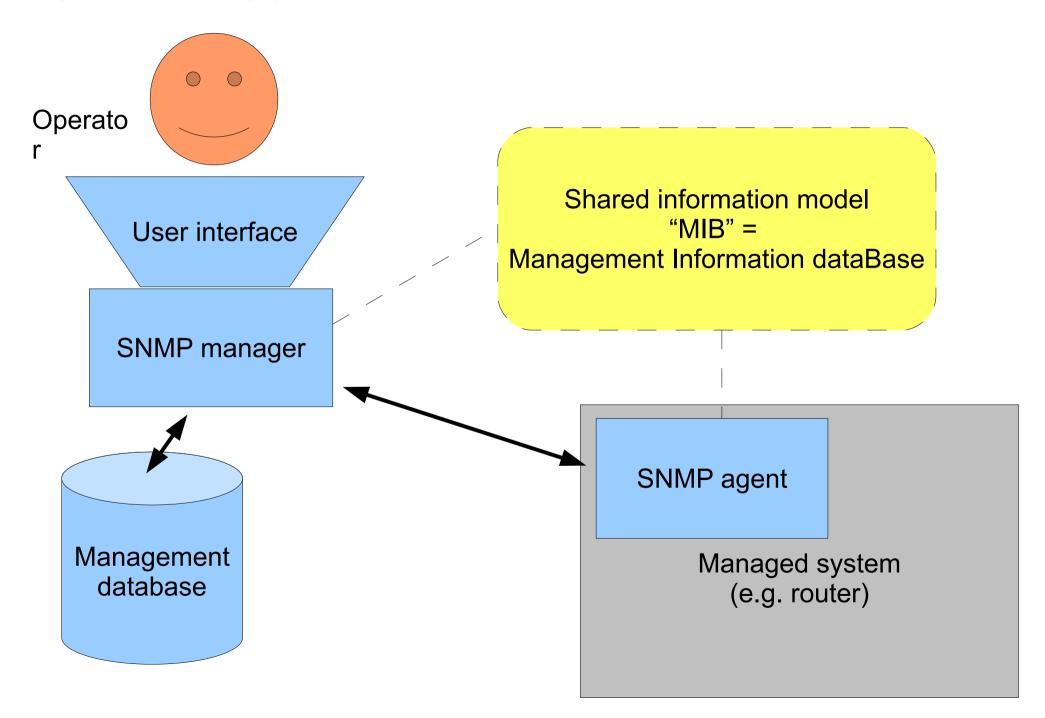
# SMTP commands (simplified)

- EHLO opening command from client side
  - SMTP servers take client role when sending
  - HELO obsolete version of EHLO
- MAIL FROM: <reverse-path>
  - <reverse-path> is the source mail address, to be used for returning errors - not for normal replies
- RCPT TO: <user@example.com>
  - destination mail address
  - multiple recipients = multiple RCPT commands
- DATA
  - Start of message body
  - Originally 7 bit ASCII based; now "8 bit clear" is negotiable
  - End of body is <CRLF>.<CRLF>

## SNMP: Simple Network Management Protocol

- Large networks don't run themselves they need constant monitoring, and frequent configuration updates
- SNMP is one way this can be achieved from a central point
- SNMP features:
  - Real time status monitoring
  - Alerts when something goes wrong
  - SET commands for configuration (However, routers etc. are usually configured using a command line interface, typically over SSH)

### **SNMP Model**



#### MIBs and SMI

- A MIB module describes in machine-readable form the information model for managing a particular device or protocol
  - MIBs are written in a format called SMI (Structure of Management Information) using ASN.1 syntax
  - ASN.1 (Abstract Syntax Notation 1) was part of OSI
  - A MIB module must be syntactically correct, just like a program, so that manager and agent can parse it
  - Manager and agent must use exactly the same MIB
  - The agent contains code to map MIB objects to and from real-world objects
  - The semantics of MIB objects is often expressed as a comment; that's where code has to be written

### Sample extract from the MIB for IP

```
TP-MTB DEFINITIONS ::= BEGIN
IMPORTS
   MODULE-IDENTITY, OBJECT-TYPE,
    Integer32, Counter32, IpAddress,
   mib-2, Unsigned32, Counter64,
    zeroDotZero FROM SNMPv2-SMI
ipSystemStatsInAddrErrors OBJECT-TYPE
           Counter32
   SYNTAX
   MAX-ACCESS read-only
    STATUS current
   DESCRIPTION
           "The number of input IP datagrams
 discarded because the IP address in their IP
 header's destination field was not a valid address
 to be received at this entity."
::= { ipSystemStatsEntry 9 }
```

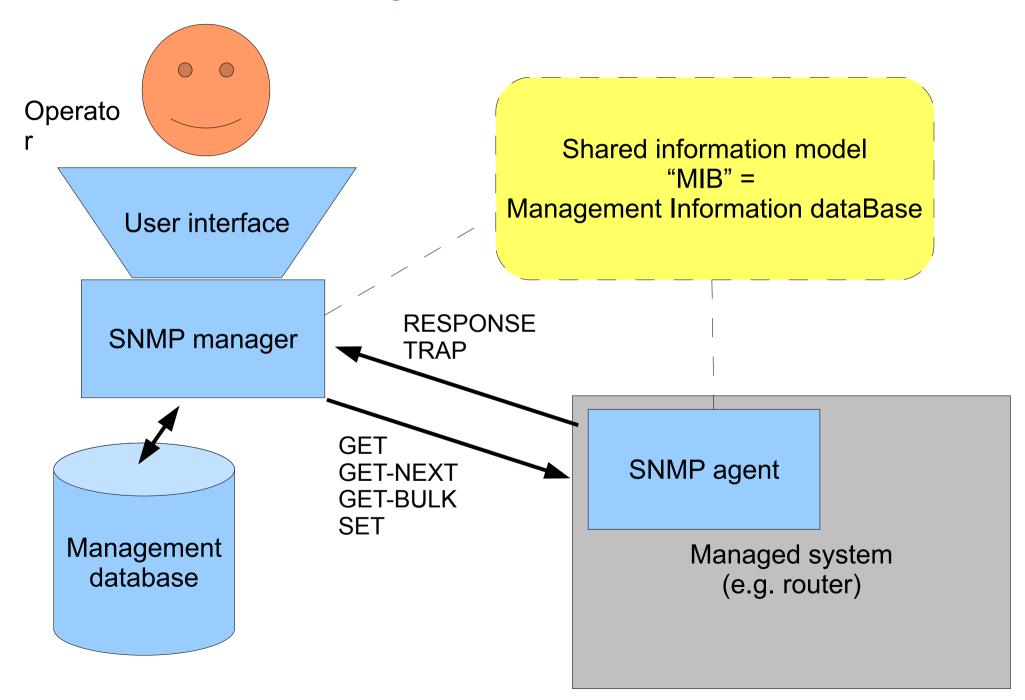
### **SNMP** messages

- Normally runs over UDP
  - short messages
  - must do no harm if lost or repeated, e.g. set value=4 is OK, increment value is unsafe
- Message types (simplified)

```
GET
GET-NEXT
GET-BULK
RESPONSE
SET
(set an object value)
(alert message from agent)
```

 Messages include object names and data values as appropriate (according to MIB syntax, mapped in a defined way into binary)

# **SNMP Message Flow**



#### References

- Shay 11.5
- SSH RFC 4251, 4252, 4253, 4254, 4256, 4250
- FTP RFC 959 (and updates)
- SMTP RFC 2821
  - RFC 2822 for message formats
- SNMP RFC 3410 (SNMPv3 intro), RFC 3416 (protocol)
  - RFC 2578 (SMIv2)