

# SSL

Secure sockets layer — TCP/IP socket encryption

- Authenticates the server via proof-of-possession of private key — Ability to decrypt client data ties it to the public key
- Can authenticate the client, but this is never used
  - Client-side PKI is just too painful to handle
- Confidentiality protection via encryption
- Integrity protection via MACs
- Message flow integrity protected via sequence numbers

   TCP/IP transport is inherently reliable
- Provides end-to-end protection of communications sessions

# History

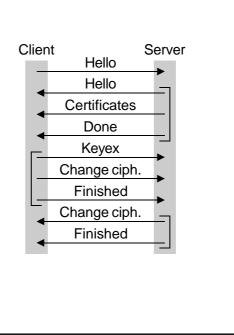
SSLv1 was designed by Netscape, broken by members of the audience while it was being presented

SSLv2 shipped with Navigator 1.1

- Microsoft proposed PCT: PCT != SSL
- SSLv3 was peer-reviewed, proposed for IETF standardisation
  - Never finalised, still exists only as a draft

# SSL Handshake

- 1. Negotiate the cipher suite
- 2. Establish a shared session key
  - Implicitly authenticates the server via its ability to decrypt the client data
- 3. Authenticate the client (optional)
- 4. Authenticate previously exchanged messages



# SSL Handshake (ctd)

Client hello:

- Client nonce
- Available cipher suites, e.g. RSA + 3DES + (HMAC-)SHA-1

Server hello:

- Server nonce
- Selected cipher suite

Server adapts to client capabilities

Optional certificate exchange to authenticate the server/client

• In practice only server authentication is used

# SSL Handshake (ctd)

Client key exchange:

• RSA-encrypt( premaster secret )

Both sides:

• master secret = PRF( premaster + client-nonce + server-nonce ) Client/server change cipher spec:

• Switch to selected cipher suite and key

Client/server finished

- MAC of previously exchanged parameters - Uses an early version of HMAC
- Authenticates all previous messages

# SSL Handshake (ctd)

Can resume previous sessions from cached information

- Previous session is identified via ID in Hello message
- More useful for stateless HTTP 1.0 than streaming HTTP 1.1

Can bootstrap weak crypto from strong crypto

- Server has > 512 bit certificate
- Generates a 512-bit temporary key
- Signs the temporary key with the > 512 bit certificate
- Uses the temporary key for security

Other key establishment mechanisms possible

- DH key agreement, exchange a value signed by the server
- Not widely supported, rarely used

# **SSL** Applications

Designed for multiple protocols (HTTP, SMTP, NNTP, POP3, FTP) but used mostly with HTTP

Also used for VPNs due to the many problems of IPsec

- Tunnelling TCP over TCP is problematic
  - Inner and outer layers of TCP flow control interact destructively
  - Outer TCP provides the appearance of a high-reliability but possibly high-latency link
  - Inner TCP tries to adapt to the traffic conditions created by the outer TCP, not of the actual link
  - Result: Meltdown
- Only occurs when the physical link characteristics are bad - Not noticeable on a LAN

# TLS

Transport layer security

IETF-standardised evolution of SSLv3

- Non-patented technology
- Non-crippled crypto
- Updated for newer algorithms

Substantially similar to SSL

- Just different enough to be incompatible
- TLS identifies itself as SSL 3.1
- Current version is TLS 1.1 or SSL 3.2

# TLS-PSK

TLS with pre-shared keys (TLS-PSK)

- Neatly sidesteps the X.509 PKI mess
- Provides mutual authentication of the client and server
   Standard TLS only authenticates the server

Mix a pre-shared key (e.g. password) into the handshake

- master secret = hash( premaster secret + password )
- Handshake only succeeds if both the client and server know the secret value

- Not just a global value (cert) but one specific to each user

• Proof-of-possession is done without either side revealing the password

This almost completely stops phishing attacks

# TLS-PSK (ctd)

Using TLS-PSK to stop phishing requires two client changes

- Unambiguous indicator that TLS-PSK is in effect
  - Turn the URL bar light blue or green
  - Mozilla currently uses light yellow for one-sided cert use
- Unambiguous way to enter the TLS-PSK password
  - Not part of the normal web page

- User can't be spoofed into handing it over to a phishing site

Still quite new, not widely supported yet

# SGC

Server Gated Cryptography

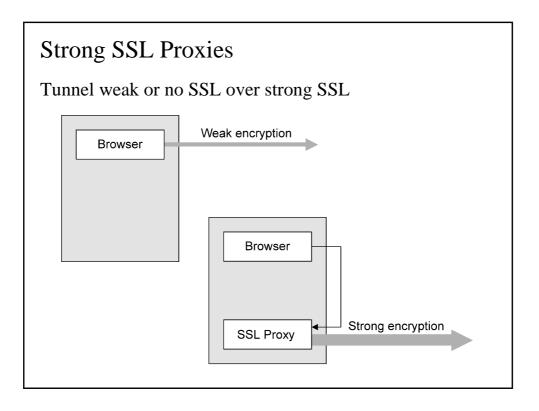
- Allowed strong encryption on a per-server basis
- Originally available only to "qualified financial institutions"
- Later extended slightly (hospitals, some government departments)

Required a special SGC server certificate from Verisign

• Presence of the SGC certificate turned on strong encryption when talking to the server with the certificate

| Strong SSL Browsers                      |               |  |
|--|---------------|--|
| Netscape patched to do strong encryption |               |  |
| Original:                                |               |  |
| POLICY-BEGINS-HERE:                      | Export policy |  |
| Software-Version:                        | Mozilla/4.0   |  |
| MAX-GEN-KEY-BITS:                        | 512           |  |
| PKCS12-DES-EDE3:                         | false         |  |
| PKCS12-RC2-128:                          | false         |  |
| PKCS12-RC4-128:                          | false         |  |
| PKCS12-DES-56:                           | false         |  |
| PKCS12-RC2-40:                           | true          |  |
| PKCS12-RC4-40:                           | true          |  |
|  |               |  |
| SSL3-RSA-WITH-RC4-128-MD5:               | conditional   |  |
| SSL3-RSA-WITH-3DES-EDE-CBC-SHA:          | conditional   |  |
|  |               |  |
|  |               |  |

| Strong SSL Browsers (ctd)       |                   |
|---------------------------------|-------------------|
| Patched version                 |                   |
| POLICY-BEGINS-HERE:             | Cypherpunk policy |
| Software-Version:               | Mozilla/4.0       |
| MAX-GEN-KEY-BITS:               | 1024              |
| PKCS12-DES-EDE3:                | true              |
| PKCS12-RC2-128:                 | true              |
| PKCS12-RC4-128:                 | true              |
| PKCS12-DES-56:                  | true              |
| PKCS12-RC2-40:                  | true              |
| PKCS12-RC4-40:                  | true              |
|                                 |                   |
| SSL3-RSA-WITH-RC4-128-MD5:      | true              |
| SSL3-RSA-WITH-3DES-EDE-CBC-SHA: | true              |
|                                 |                   |



# SSH

Originally developed in 1995 as a secure replacement for rsh, rlogin, rcp, et al (ssh = secure shell)

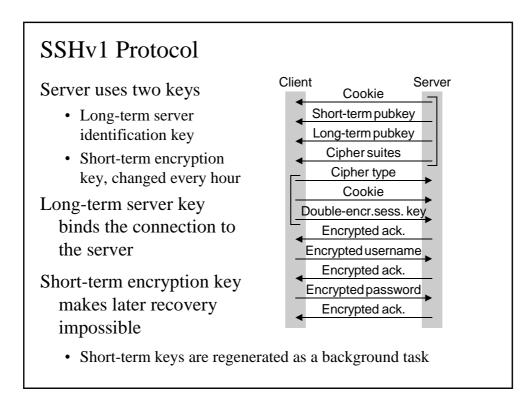
- Also allows port forwarding (tunneling over SSH)
- Built-in support for proxies/firewalls
- Includes zlib compression
- Can be up and running in minutes

Within a year or two of its appearance had almost completely displaced telnet, rlogin, rcp

• ssh is one of the great security success stories

Replaced by IETF-standardised SSHv2

• Several minor flaws in SSHv1 encouraged SSHv2 adoption



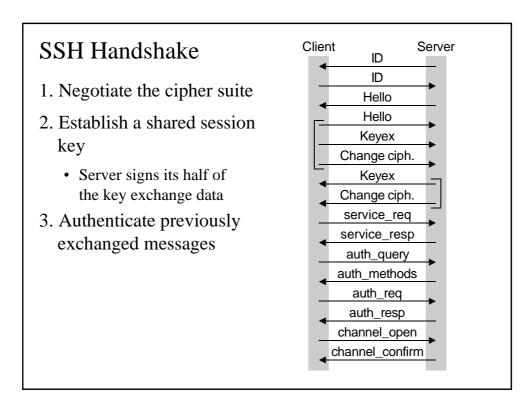
# SSHv1 Authentication

Multiple authentication mechanisms

- Straight passwords (protected by SSH encryption)
- RSA-based authentication (client decrypts a challenge from the server, returns the hash to the server)
- Plug-in authentication mechanisms, e.g. SecurID

Developed outside the US, native support for strong crypto was a big deal at the time

- 1024 bit RSA long-term key
- 768 bit RSA short-term key (has to fit inside the long-term key for double encryption)
  - RSA was unpatented outside the US
- Triple DES session encryption (other ciphers available)



# SSH Handshake (ctd)

ID exchange

- Protocol version information as a text string
- Main real use is to work around implementation bugs

#### Server hello

- Server nonce
- Cipher suites

#### Client hello

- Client nonce
- Cipher suites

# SSH Handshake (ctd)

Complex interlock mechanism to determine the greatest common denominator of client and server suites

- The process requires two pages of specification to describe
- Protocol allows both sides to send their hello simultaneously (!!)
- If there's a disagreement, they both back off and try again

Key exchange

• Standard DH exchange

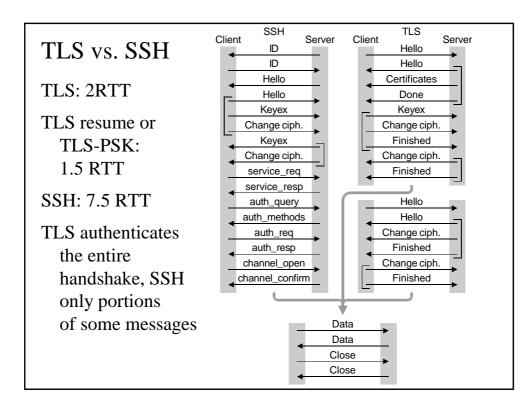
Both sides

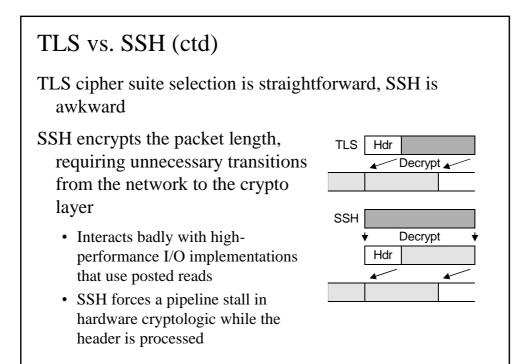
• master secret = PRF( client nonce + server nonce + server key + DH keyex values + premaster secret)

# SSH Handshake (ctd)

Client/server change cipher spec

- Switch to selected cipher suite and key
- Long and chatty further exchange to actually set up the session
  - Minimum of eight further messages sent/received





#### IPsec

IP security — security built into the IP layer

- Provides host-to-host (or firewall-to-firewall) encryption and authentication
- Required for IPv6, optional for IPv4
  - Some IPv6 people advocated making it illegal to use with IPv4 in order to force a move to IPv6

#### Comprised of two parts

- IPsec proper (authentication and encryption)
- IPsec key management

# **IETF Politics**

IPsec design was heavily influenced by IETF religious views

- End-to-end doctrine: All hosts should be visible and accessible over the Internet
  - NAT is evil and must be destroyed at all costs
  - Firewalls are bad (but not totally evil like NAT), since security should be done at the host
- Much IPsec (and IPv6 in general) design either ignores NAT/firewall considerations or is designed to deliberately break them

This explains some of IPsec's all-elbows design

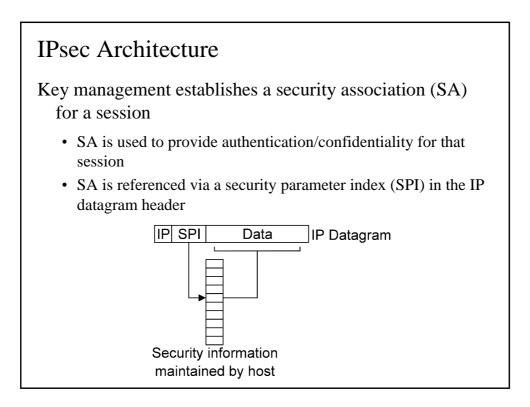
# IETF Politics (ctd)

Internet Architecture Board came up with a special acronym UNSAF (RFC 3424) to describe anything that worked with NAT

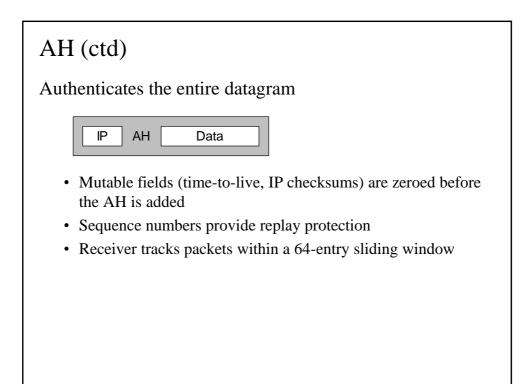
- Documentation can now refer to UNSAF systems, UNSAF clients, UNSAF servers, UNSAF protocols, ...
- UNSAF designs must deliberately limit their own scope, include a self-criticism section explaining why they're no good, and provide an exit strategy

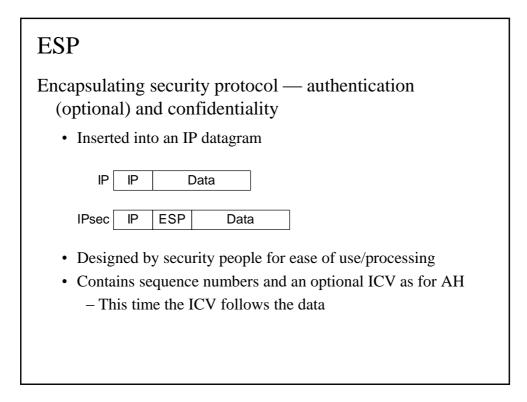
IPsec has a strange obsession with identity protection

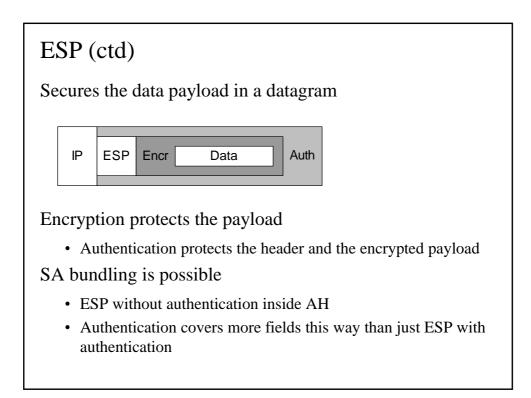
- This greatly complicates session establishment
- You can't authenticate someone when you don't know who they are

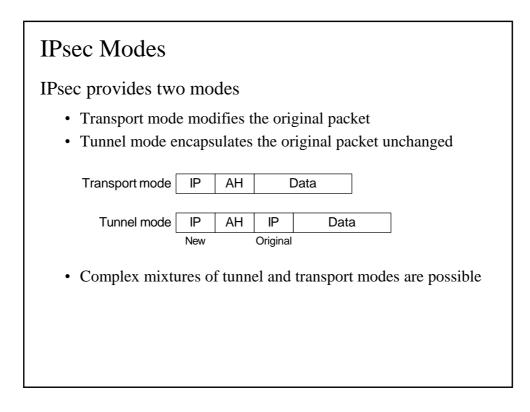


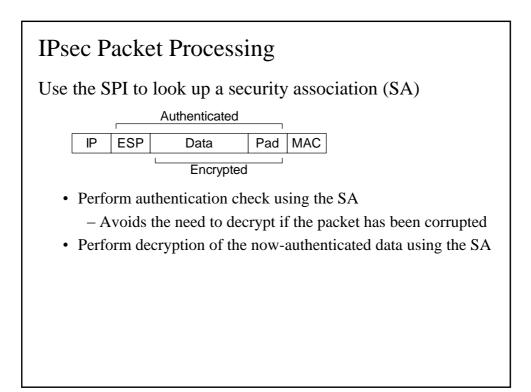
| AH   |  |
|--|--|
| Authentication header — integrity protection only  |  |
| Inserted into an IP datagram   |  |
| IP IP Data   |  |
| IPsec IP AH Data   |  |
| <ul> <li>Designed by IPv6 fans, looks like a standard IPv6 extension<br/>header</li> </ul>                         |  |
| - Note that the MAC awkwardly precedes the data  |  |
| • AH includes an integrity check value (ICV)   |  |
| – 96-bit HMAC  |  |
| <ul> <li>96-bit ICVs have since ended up in other security protocols<br/>via cargo cult protocol design</li> </ul> |  |

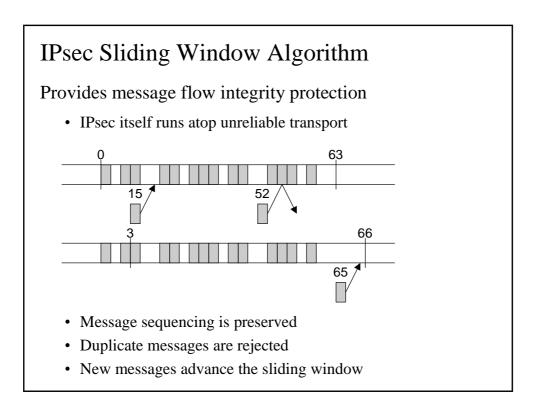












# IPsec Key Management

Need to understand its history to understand the design

ISAKMP

Internet Security Association and Key Management Protocol
OAKLEY

• DH-based key management protocol

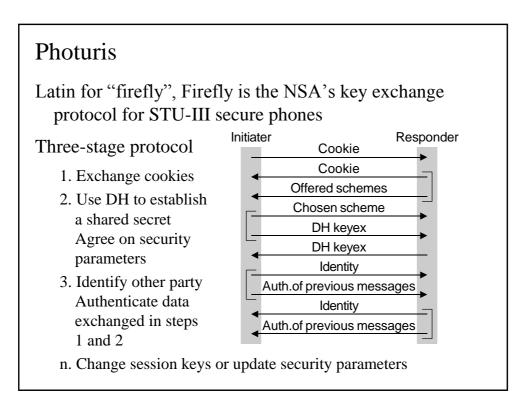
Photuris

• DH-based key management protocol

SKIP

• Sun's DH-based key management protocol

Protocols changed considerably over time, borrowing ideas from each other



#### Photuris Cookies

Attacker can request many key exchanges and bog down the host (clogging attack)

• Use a cookie to stops clogging attacks

#### Cookie depends on

- IP address and port
- Secret known only to the host
- Cookie = hash( source and dest.IP and port + host secret )

Host can recognise a returned cookie

• Attacker can't generate fake cookies

Later adopted by IKE, although they got it wrong

# SKIP

Each machine has a public DH value authenticated via X.509 or PGP certificates

Public DH value is used as an implicit shared key calculation parameter

- Makes DH work more like RSA
- Shared key is used once to exchange an encrypted session key
- Session key is used for further encryption/authentication

Clean-room non-US version was developed by a Sun partner in Moscow

• US government forced Sun to halt further work on the non-US version

#### ISAKMP

NSA-designed protocol to exchange security parameters (but not establish keys)

• IETF: "This box appears to be addressed to Pandora" NSA: "Go ahead and open it anyway..."

Protocol to establish, modify, and delete IPsec security associations

- Provides a general framework for exchanging cookies, security parameters, and key management and identification information
- Exact details left to other protocols
  - In fact, significant portions of ISAKMP itself were underspecified

Possibly adopted as an excuse to avoid Photuris and SKIP

# OAKLEY

Written to fit within the ISAKMP framework

Exchange messages containing any of

- Client/server cookies
- DH information
- Offered/chosen security parameters
- Client/server ID's

until both sides are satisfied

# OAKLEY (ctd)

Oakley is extremely open-ended, with many variations possible

Exact details of the messages exchanged depend on exchange requirements

- Speed vs. thoroughness
- Identification vs. anonymity
- New session establishment vs. re-key
- DH exchange vs. shared secrets vs. PKC-based exchange

#### SKEME

A more rigorous approach to designing a general session establishment framework

- Similar principles as OAKLEY, but taken from a pure crypto/mathematical point of view
- Elegant theoretical framework, but cost, complexity, and overhead aren't considered

#### IKE

Internet Key Exchange: ISAKMP merged with OAKLEY and SKEME

- ISAKMP provides the protocol framework
  - Internet DOI defines the usage of the ISAKMP fields
  - Only the Internet DOI is ever used, IETF assigned values for RIP and OSPF but never defined the DOI
- OAKLEY and SKEME provide the security mechanisms
- Combined version clarifies both protocols, resolves ambiguities
  - Imagine "The Fly" done with security protocols

#### IKE (ctd)

Phase 1: Negotiate IKE SA to protect further exchanges

• Run infrequently

Phase 2: Negotiate further details protected by the IKE SA

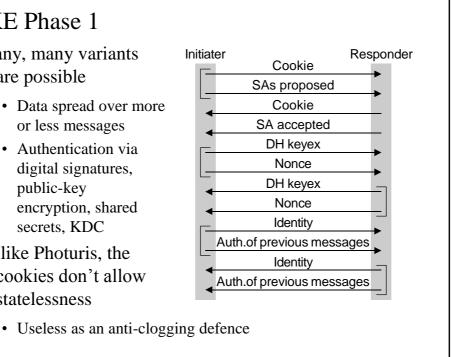
• Run frequently to generate more SAs

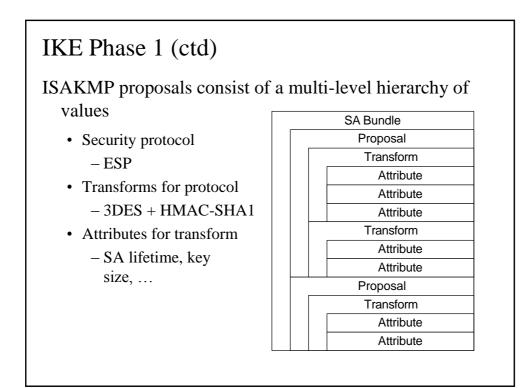
# IKE Phase 1

Many, many variants are possible

- Data spread over more or less messages
- Authentication via digital signatures, public-key encryption, shared secrets, KDC

Unlike Photuris, the cookies don't allow statelessness





# IKE Phase 1 (ctd)

Transforms are listed in product-of-sums form

- { 3DES | DES } { HMAC-SHA1 | HMAC-MD5 }  $\rightarrow$ 
  - { 3DES + HMAC-SHA1 } or
  - { 3DES + HMAC-MD5 } or
  - { DES + HMAC-SHA } or
  - { DES + HMAC-MD5 }
- Leads to a combinatorial explosion of combinations
- No control over algorithm combinations like SSL and SSH cipher suites

#### IKE Phase 2 Exchange is encrypted Initiater Responder IKE-SA( SAs proposed and authenticated IKE-SA(Nonce) using the previously IKE-SA( DH keyex ) established IKE SA IKE-SA(Identity) IKE-SA(SA accepted) • SAs negotiated at this IKE-SA(Nonce) stage are used to IKE-SA(DH keyex) protect payload data IKE-SA(Identity) IKE-SA(Ack)

# IKE Modes

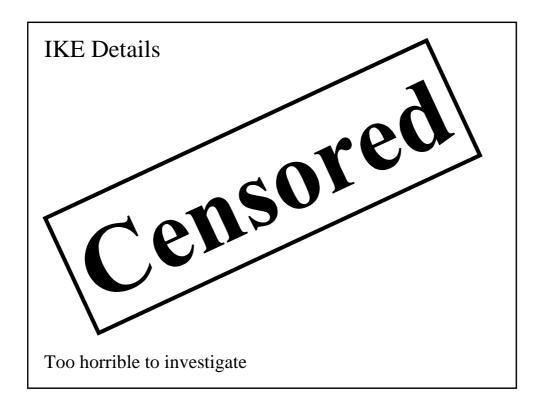
Four different exchange types

- Pre-shared secret keys (PSK)
- Digital signatures
- Public-key encryption
  - Original mechanism required four (!!) private-key operations, didn't identify the decryption key to use for the initiator, couldn't encrypt data larger than the modulus size
- Revised public-key encryption

# IKE Modes (ctd)

Three different modes

- Main mode
  - Only mandatory protocol in main mode is PSK
  - Almost unworkable since it uses IP addresses as identities
     Requires static IP on both sides
  - Unworkable with NAT
- Aggressive mode
- Base mode
- (Phase 2 also has Quick mode)



# IKE Details (ctd)

Well OK, maybe a few representative examples

• You can't rationally explain IKE, so let's look at the irrational bits...

Each time IKE uses a PRF, it's different

- Hashes, HMACs, cookies, nonces, and key data are mixed up arbitrarily
- Record is six different PRF types on one page (!!)

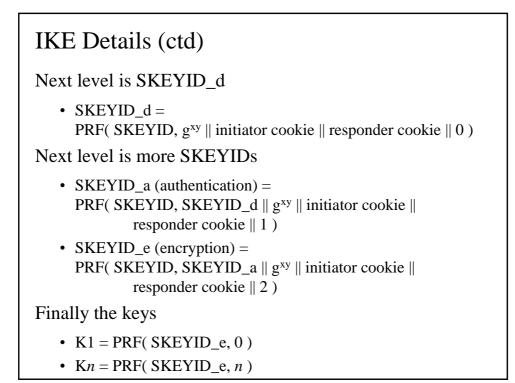
Main secret value is called SKEYID

• No-one knows why

# IKE Details (ctd)

Each SKEYID derivation is different

- PSK SKEYID = PRF( PSK, initiator nonce || responder nonce )
- Signature SKEYID = PRF( initiator nonce || responder nonce, g<sup>xy</sup> )
- Public-key encryption SKEYID = PRF( hash( initiator nonce || responder nonce ), initiator cookie || responder cookie ) )
- No-one knows why either
- Partially copied from the SKEME paper, where this usage didn't make much sense either



# IKE Details (ctd)

IKE uses 32-bit random values for replay protection

• Not sequence counters but random values

Many other weird things happen in IKE

- Some fields are protected, some aren't
- Various protocol fields are mixed into crypto ops for no known reason
- Crypto ops vary mysteriously depending on the exchange type and mode
- Exception cases frequently end up in undefined states
  - Get back an error, but can't tell why
  - Negotiation halts/is dropped, and you have to start again

IKE: Design by counterexample

# **IPsec Problems**

IPsec is excessively complex and difficult to use

- Specification is so difficult to understand that most texts just paraphrase it or reprint the RFCs verbatim
- AH is redundant, only ESP is necessary
- Transport mode is redundant, only tunnel mode is necessary
- Just these two changes produce a 4:1 complexity reduction for no noticeable loss

Unidirectional SAs double the complexity of SA management

- Unidirectional SAs give you the flexibility to use 3DES in one direction and RC4/40 in the other
- Neither SSL/TLS nor SSH feel a need for unidirectional SAs

### IPsec Problems (ctd)

IPsec breaks NAT

- "It's OK, IPsec will prove the bigger hammer"
- Uhh, yeah...
  - Some IPv6 advocates have gone out of their way to design NAT-breaking protocols
  - They like AH because it's incompatible with NAT's address-rewriting
- Routers need to be made IPsec-aware
- IPsec implementations need to be made NAT-aware
  - Only ESP tunnel mode is possible
  - Biggest problem is running the IKE negotiation through the NAT

#### IPsec Problems (ctd)

NAT support was finally (officially) kludged onto IKE in 2005

• Exchange a hash of both sides' IP addresses and ports to detect if NAT is changing it

Some NAT devices to their own IPsec handling

- Don't rewrite traffic to IKE source port 500, use cookies to demultiplex traffic
- Interacts negatively with IKE NAT detection

Ongoing arms race between NAT-aware IKE and IKEaware NAT

# IPsec Problems (ctd)

IKE is unworkable

- Configuring IKE is equivalent in complexity to setting up an X.25 link
  - I dislike IKE Cisco badge handed out at trade shows
  - Experienced network engineer budgets two working days to set up an IPsec link when different vendor hardware is used
- Users rely on hand-carrying shared keys around
- Vendors kludge on "management tunnels" to bypass IKE
  - Homebrew protocols created without any security review
  - Typical management tunnel: Single DES, fixed password

# OpenVPN

"The Internet views IPsec as damage and OpenVPNs around it"

Combines the best features of IPsec and TLS

- ESP in tunnel mode from IPsec
- TLS handshake from TLS

OpenVPN's great advantage: It just works

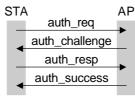
• OpenVPN is sneaking into companies like Linux did in the 90s

# WEP

Wired Equivalent Privacy (well, in name anyway)

• Attempt to add some measure of security to 802.11

Provides security between a station (STA) and an access point (AP)



- After this initial exchange, no further authentication is performed
  - Subsequent messages were simply automatically trusted
- WiFi profile dropped this stage as pointless

#### WEP (ctd)

It's actually worse than useless

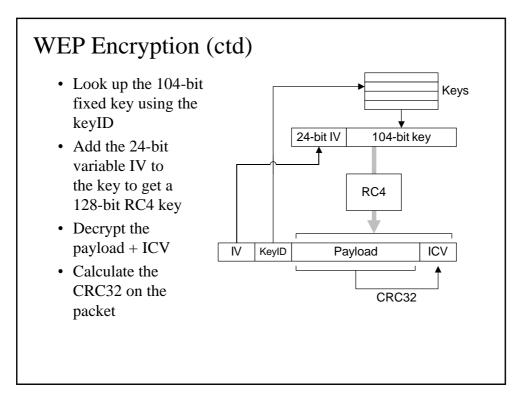
- AP sends 128-bit plaintext
- STA responds with encrypted plaintext
- Attacker now has plaintext/ciphertext pair to try passwords on
- Algorithm used is RC4, can trivially recover 128 bits of keystream
  - Using the recovered keystream, the attacker can then authenticate themselves
- Only authenticates the STA, not the AP
  - Doesn't protect against rogue APs
- Vulnerable to all the other standard attacks on weak authentication protocols

# WEP Encryption

Two keying modes

- Default key (a.k.a. "shared key", "group key", "multicast key", "broadcast key")
  - Shared among all STAs using an AP
- Key mapping key (a.k.a. "individual key", "per-station key", "unique key")
  - One key for each STA using an AP
  - Broadcast messages are still sent using the default key

AP stores multiple generations of keys to make key rollover seamless



# WEP Problems

Every single part of WEP is broken

Use of IVs (and RC4) is incorrect

- Many systems start IVs at the same value after a restart
- Many systems update IVs in a predictable manner
- Even if IVs are random, they roll over after as little as 6-7 hours
  - All of these lead to RC4 keystream re-use
  - If a default key is being used with devices that start at a fixed IV value, collisions will occur immediately

# WEP Problems (ctd)

CRC-32 isn't a MAC

- Can be defeated without needing to attack RC4
- Flip bits in the ICV to match bits flipped in the payload
- Flips bits in the payload to cancel out changes in the ICV

No replay protection

- Replay an old authentication message
- Replay network control messages
  - Can guess these based on their length and/or traffic patterns
  - Attacks like SYN floods are trivial

# WEP Problems (ctd)

#### RC4 keying problems

- RC4 has weak keys
- A number of bits in the first few bytes of RC4 output are directly determined by the key
  - It takes a few cycles for the RC4 state table to become wellmixed
  - RC4 usage guidelines recommend discarding the first few dozen bytes of output
- Because of WEP's per-packet re-keying, it provides this output for *every packet sent*
- First few bytes of packet plaintext are usually easy to guess
  - 802.1 LLC SNAP header bytes 0xAA

# WEP Problems (ctd)

- Prepending the changing IV to the fixed key makes it the most vulnerable
- Problems first pointed out in Fluhrer, Mantin, and Shamir (FMS) paper in 2001

Ever-changing IV guarantees that weak keys will be used

- Wait for a weak-key IV, then attack that packet
- Can guess the first key byte after approximately 60 messages
- Walk down the key getting each byte in turn

## WEP Problems (ctd)

#### No DoS protection

- Management messages have no protection
- Send forged deauthenticate or disassociate messages
  - Can also be done from the LAN on which the AP resides
- Load an AP with bogus STA requests

#### Session hijacking possible

- Send deauthenticate or disassociate messages to the STA
- Continue the session with the AP while pretending to be the (now-disconnected) STA

#### WEP Attacks in Practice

A large number of tools exist to attack every aspect of WEP

- Airsnort finds keys using the FMS attack
  - Declining in popularity as devices are updated to minimise weak-key IVs (advertised as "WEP+")
  - Of course, that means IVs roll over faster...
- Aircrack and WepLab handle a broader range of weak keys

   Aren't affected by WEP+
- Aireply harvests network management packets and replays them

#### WEP Attacks in Practice (ctd)

- WEPWedgie creates e.g. SYN floods using the keystream from sniffed challenge/response pairs
- WEPAttack performs a dictionary attack on sniffed packets

These are only samples to show that every possible weakness is readily exploitable, there are many more tools out there

- WEP may be breakable in some circumstances vendor literature
- "circumstances" = "the equipment is switched on"

# WPA

WiFi Protected Access, an attempt to fix the WEP mess

- WEP was an unmitigated disaster
- Vendors introduced a confusing mass of terminology to distance themselves from the term "WEP"

#### WEP+

- Trivial patch to fix one particular attack type
- WPA (or "WPA with TKIP")
  - Band-aid fix that can generally be applied with a firmware upgrade

WPA2 (or "WPA with AES" or "AES-CCM")

• Better long-term fix requiring more extensive re-engineering

## TKIP

Temporal Key Integrity Protocol

- Attempt to patch up WEP in a backwards-compatible manner
- Had to run on existing hardware and fit in the existing WEP framework
  - This was a severe restriction

Fixes the existing WEP weaknesses

• Uses a message integrity check (MIC) instead of CRC32 for the ICV

- Normally called a MAC but that acronym was already taken

- Uses the IV as a sequence counter
- Changes the entire encryption key for each packet
- Increases the IV size to avoid IV reuse

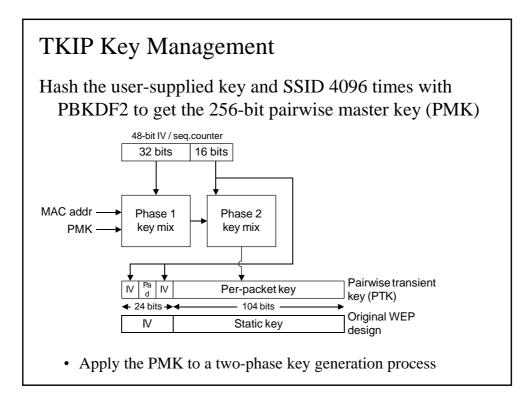
# TKIP (ctd)

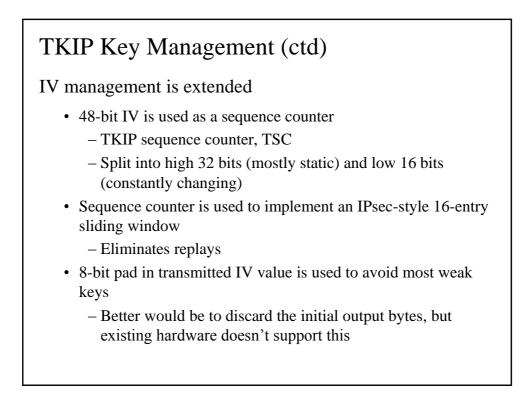
MIC is performed using a custom-designed MAC called Michael (Mic-hael)

- Had to be simple enough to be implementable on low-powered CPUs in STAs/APs
- Simplicity makes it somewhat vulnerable to brute-force attacks
- Counter this by suspending communications for 60s when a MIC failure is detected
  - Balance between security and DoS protection

IV security is increased

- Expanded from 24 to 48 bits
- Specially constructed to avoid (most) types of weak keys
- Serves double duty as a sequence counter for replay protection





### TKIP Key Management (ctd)

Key-mixing is CPU-intensive

- Solved with a two-phase mixing process
- Phase 1 is static and one-off
  - High 32 bits of the IV only change every 64K packets
- Phase 2 is per-packet
  - Since the counter is predictable, phase 2 can be computed in advance while waiting for the next packet(s) to arrive

TKIP is truly remarkable recovery from the WEP mess

#### Attacks on TKIP

As for WEP, attack tools have been created for TKIP

- WPACracker, coWPAtty perform dictionary attacks on TKIPprotected packets
  - Dictionary  $\rightarrow$  PMK  $\rightarrow$  PTK  $\rightarrow$  trial decrypt to see if the key matches
- Solution: Use passphrases of 20 chars or more
- Alternatively, set the 256-bit PMK directly rather than generating it by applying the PBKDF2 transform to a password and the SSID

#### Attacks on Auth Mechanisms

Attacks on additional WEP/WPA security mechanisms are also possible

- 802.1*x* specifies the use of EAP for 802.*x* networks
- Most popular EAP mechanism is Cisco's lightweight EAP, LEAP
- LEAP uses the broken MS-CHAPv2 mechanism - See the section on authentication for details
- Anwrap, THC-LEAPcracker, and asleap allow password recovery using a precomputed dictionary

## AES-CCM

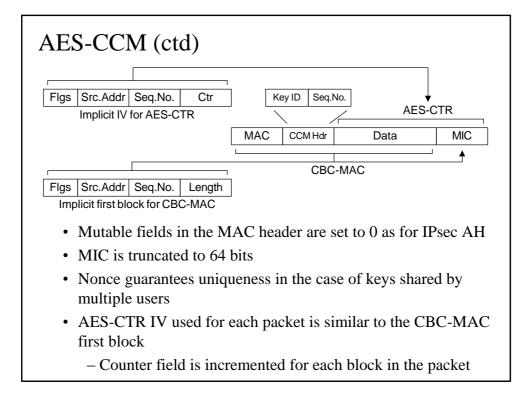
AES counter mode + CBC-MAC

- Combined encrypt + MAC mode
- OCB was the first choice, but it was encumbered
  - Many APs run open-source OSes or use open-source toolkits
- Counter mode = like CFB but encrypts a counter rather than feeding back ciphertext
- CBC-MAC = process data in CBC mode, last output block is the MAC
  - Popular before HMAC came along (DES-MAC)
  - Used rather than the HMAC because AES was conveniently available

# AES-CCM (ctd)

CCM adds extra features for 802.11 use

• Authenticates further data (MAC address, management information, additional out-of-band data) that must remain unencrypted



## **AES-CCM** continued

Both CBC-MAC and AES-CTR require an exact number of AES data blocks

- Authenticated and encrypted data is padded with zeroes before processing
- Zero padding is only used for encryption/MIC computation, but isn't transmitted

#### DNSSEC

DNS name space is divided into zones, each zone has resource records (RR's)

Owner\_name Type Class TTL Rdlength Rdata

- Owner = name of node
- Type = RR type
  - A, AAAA = Host address
  - NS = authoritative name server
  - CNAME = canonical name for alias
  - SOA = start of zone authority
  - PTR = domain name pointer
  - MX = mail exchange
- Class = IN (Internet)
- TTL = time for which RR may be cached

## DNSSEC (ctd)

Name servers hold zone information

- Each zone has primary and secondary servers
- Secondaries perform zone transfers to obtain new data from primaries

Resolvers extract information from name servers

- Cached entry is returned directly
- Interative query returns referral to the appropriate server
- Recursive query queries other server and returns the result

All of these points present security vulnerabilities

## DNSSEC (ctd)

DNSSEC splits the service into a name server and a zone manager

- Zone manager signs zone data
- Name server publishes signed data
  - Compromise of the name server doesn't compromise DNSSEC

Resolvers need to store at least one top-level zone key

# DNSSEC (ctd)

RR's are extended with new types

- KEY, server public key
- SIG, signature on RR
- NXT, chains from one name in a zone to the next
  - Allows authenticated denial of the existence of a name
- RR's have signature start and end times
  - Requires synchronised clocks on hosts

## DNSSEC (ctd)

Transaction signature guarantees that the response came from a given server

• Signature covers query and response

Also used for

- Secure zone transfers
- Secure dynamic update (replaces editing the zone's master file)
- Offline update
  - Uses authorising dynamic update key for update
  - Zone data is signed later with the zone key

## **DNSSEC** Problems

Nasty corner cases where trivial configuration errors can cause serious problems

• DNSSEC error reporting is poor

Model for updating keys at the top levels of the heirarchy: Don't do it

Requires absolute time synchronisation between servers rather than just relative/elapsed time like DNS

• PKI protocols also have a habit of pulling time into the TCB

DNSSEC is rarely used

• High overhead for little apparent gain

# S-HTTP

Security extension for HTTP rather than the surrounding transport

- Secures each message in the session rather than the overall session
- Predates SSL and S/MIME

Document-based

- (Pre-)signed documents
- Encrypted documents

Not supported by browsers (or much else)

# S-HTTP (ctd)

Example S-HTTP exchange

```
200 OK HTTP/1.0
Encryption-Identity: DN-1779, null,
CN=Sample User, O=Sample CA, C=US;
Certificate-Info: CMS,
MIAGCSqGSIb3DQEHAqIACAQExAG9w0BBwEAAKCAM
...
Content-Privacy-Domain: CMS
...
• Header indicates
```

- Sender DN
- Sender certificate
- Encryption type (Cryptographic Message Syntax, CMS)

#### S-HTTP (ctd)

#### Response

...

```
Secure * Secure-HTTP/1.4
Content-Type: message/http
Content-Privacy-Domain: CMS
```

MIAGCSqGSIb3DQEHA6CAMIACAQAxgDCBqQIBAD BTME0xCzAJBgNVBAYTAlVTMSAwHgYDVQQKExdS U0EgRGF0YSBTZWN1cml0eSwgSYFKw4DAgcEX6A

Message is encrypted using the given certificate and the CMS data format

• CMS is the format also used in S/MIME

# **SNMP** Security

SNMP = Security Not My Problem

• Security model: Block it at the router

Authentication: hash( secret value + data )

Confidentiality: encrypt( data + hash )

• More recent versions add more sophisticated security, but they're rarely used

Many devices are too limited to handle the security themselves

- Handled for them by an element manager
- Device talks to the element manager via a shared key

## SNMP Security (ctd)

Users generally use a centralised enterprise manager to talk to element managers

• Enterprise manager is to users what the element manager is to devices