Protection

- Protection the mechanism of controlling access to resources for programs, processes and users.
- Subjects the active components in a system that can use resources (users, programs, processes). Also referred to as principals.
- Objects the resources being used (programs, processes, files, memory, communication channels, devices, databases, semaphores)
- Objects can also be subjects.

Operating Systems

- We will assume that we have authenticated the subjects, so what we are concerned with here is how to ensure subjects only access objects in permitted ways.
- We will look at authentication in the security section.

Lecture 26

page

Goals

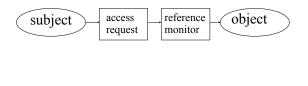
Protect against

- malicious intent
- stupidity
- accident

Operating Systems

- errors
- Each object in the system has a number of operations that can be performed on it. Not only do we not want any other access than the permitted operations we would also like to limit access to the minimum required to achieve the allowed goals – the **need to know** principle.

All accesses to objects should be mediated by a **reference monitor**.



Lecture 26

page

Examples of protection

We have already seen several examples of protection in this course:

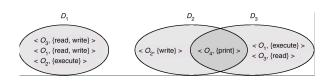
- Privileged instructions the process must be executing in kernel mode in order to execute without causing an exception.
- Memory protection the kernel address space is protected from user level instructions. Similarly one process' address space is protected from access by another.
- File system one user's files are protected from access by another user.
- What is the reference monitor in each of these cases, how could it work?

Protection Domains

- Access rights are commonly associated with protection domains.
- A process executes inside a protection domain. The process then has the rights and privileges of the domain.
- Thus many processes can have the same rights if they execute in the same domain.
- There are too many subjects, objects and access rights in a normal system to explicitly keep information about all of them.
- So this combining is the first attempt to decrease the amount of protection information which the system needs to maintain.

A domain is a collection of ordered pairs <object, rights>

Intersection of domains



Domains can overlap.

In this case the permission in the overlap is available to both.

Our programs frequently have to move from one domain to another.

This switching can only be allowed if the start domain has the permission to change to another domain.

Domains can be associated with users, locations (e.g. URLs), programs, processes ...

Lecture 26

page

Crossing domains

Crossing domains is dangerous and is commonly used to attack systems.

Why do we need it?

- We want users to have controlled access to resources they don't have direct access to.
- e.g. a database, particular hardware, networks
- So we give the user access to a program that does have access to the restricted resource.

The user's domain allows access to the program, the program's domain allows access to the resource.

UNIX

- Domains are associated with users (and the groups they belong to).
- When a program is run it takes on the permissions of the user (both individual and group permissions).
- We can set programs to take on the permissions of the group or owner of the program file instead.
- The program becomes a setuid or setgid program.

How to setuid

After these changes anyone (not in my group) can run the *program* file.

Operating Systems

When they do so, -rwxrr 1 robert-s staff the process uses my 21 oct 8 15:36 program
permissions. If it wasn't setuid then bash-2.05\$ chmod u+s program
the process would -rwsrr 1 robert-s staff
have run with their 21 Oct 8 15:36 program
permissions. bash-2.05\$ chmod o+x program
This is really dangerous, especially if I am the superuser. If they can start another process from within the <i>program</i> process that new process would have my
permissions as well.

setuid precautions

Lecture 26

page

Restrict the uid

Operating Systems

Don't use "root"; if necessary make a new user for the program.

Reset the uid before calling exec Or any call that might call exec.

Close unnecessary files before calling exec If a privileged file was open it would still be accessible.

If the program must be setuid "root" then use a restricted root directory e.g. chroot("/usr/hi") Then only files beneath /usr/hi can be reached.

Invoke subprograms using their full pathnames. If the path gets altered it may invoke another program (but the privileges remain)

etc

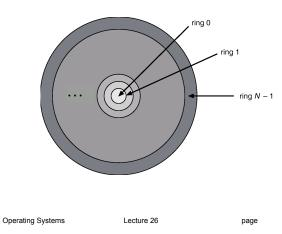
Operating Systems

Multics ring structure

Let D_i and D_j be any two domain rings.

If
$$j \leq i \Rightarrow D_i \subseteq D_j$$

A process executing in D_j has more privileges than one executing in D_j .



Multics segments

- Each file is loaded as a segment. It has associated permissions – read, write, execute – and a ring number (the ring it runs in or is loaded into).
- Access to other segments depends on both the current ring number, the ring number of the other segment and the type of access required.
- The current ring number is maintained when a lower permission ring is entered by a process.
- Sometimes a lower permission segment needs to access a segment in a higher permission ring.
- There are specified entry points which allow this more access is allowed under controlled conditions.

Operating Systems

Lecture 26

page

Other approaches to domain switches

- Special directories programs in these directories run with the access privileges associated with the directory.
- This is safer than setuid programs because all privileged processes must be in these directories rather than scattered all around the system.
- Have server processes running with the necessary privileges – the normal user processes send messages to the server process when they need the privileged access.
- Of course a system call is a change of domain and the hardware guarantees that when the call returns the domain reverts to its previous status.

All such techniques require great care.

Access Matrix

Rows represent domains

Columns represent objects

Access(i, j) is the set of operations that a process executing in Domain_i can invoke on Object_i

object domain	F ₁	F ₂	F ₃	printer
D ₁	read		read	
D ₂				print
D ₃		read	execute	
D ₄	read write		read write	

page

Changing permissions

When an object is created a new column is added and the permissions are set (usually by the creator/ owner).

The domains are objects as well.

This way we can control access to the domains.

Transfer to another domain – switch e.g. a process executing in D2 can switch to D3 or D4 $\,$

object domain	F ₁	F ₂	F ₃	laser printer	D ₁	D ₂	D ₃	D ₄
D ₁	read		read			switch		
D ₂				print			switch	switch
D ₃		read	execute					
D ₄	read write		read write		switch			

Operating Systems

Lecture 26

page

Operating Systems

Lecture 26

page

Changing in a row

The control right allows one domain to remove rights from another domain.

object domain	F ₁	F2	F3	laser printer	D1	D ₂	Dg	D4
<i>D</i> ₁	read		read			switch		
D ₂				print			switch	switch control
D ₃		read	execute					
D ₄	read write		read write		switch			

object domain	F ₁	F ₂	F ₃	laser printer	D ₁	D ₂	D ₃	D ₄
<i>D</i> ₁	read		read			switch		
D ₂				print			switch	switch control
D ₃		read	execute					
D_4	write		write		switch			

Before next time

Read from the textbook

14.5 - Implementation of Access Matrix

- 14.7 Revocation of Access Rights
- 14.8 Capability-Based Systems

Also see the Wikipedia entries on: http://en.wikipedia.org/wiki/Confused_deputy_problem http://en.wikipedia.org/wiki/Capabilities http://en.wikipedia.org/wiki/Selinux

Operating Systems

Changing in a column

- Copy right "*" signifies the permission can be copied. Can only work on the same object/ column.
- Owner right means any values on the object/ column can be changed.

object domain	F ₁	F ₂	F ₃					
D ₁	owner execute		write					
D ₂		read* owner	read* owner write*					
D ₃	execute							
	(a)							
object domain	F ₁	F ₂	F ₃					
D ₁	owner execute							
D ₂		owner read* write*	read* owner write*					
D ₃		write	write					
	(b)							